# **Business Bulletin**

# **Planning Committee**

2.00pm, Wednesday, 8 June 2022

# **Planning Committee**

## Convener:

Councillor James Dalgleish



# Members:

Councillor Alan Beal
Councillor Chas Booth
Councillor Neil Gardiner
Councillor Euan Hyslop
Councillor Tim Jones
Councillor David Key
Councillor Joanna
Mowat
Councillor Kayleigh
O'Neill
Councillor Hal Osler

# **Contacts:**

Martin Scott
Committee Services
martin.scott@edinburgh.gov.uk

David Givan
Chief Planning Officer
<a href="mailto:david.givan@edinburgh.gov.uk">david.givan@edinburgh.gov.uk</a>

# Recent News Background

# Planning Time Performance Information – Quarter 4 and Interim 2021/22

Time performance statistics for Quarter 4 (Q4) and 2021/22 (interim) are provided in Appendix 1.

The indicators and method are the same as previously reported in Business Bulletins and they include explanatory notes.

## Contact:

Ben Wilson Team Manager ben.wilson@edinburgh.gov.uk They show an increase in average decision times in Q4 for local development planning applications and householder developments.

In total 1,013 applications were submitted in Q4 - an increase on the previous quarter (950). The total determined was 807, fewer than in Q3 (870).

Annual averages have been estimated for 2021/22 – these are interim figures ahead of Scottish Government confirmation. The appendix shows that:

- Average times for major developments have improved, due in part to previous clearance of legacy cases.
- Average times for local developments were slower than 2020/21, but faster than in previous years.
- Average times for householder developments were slower than 2020/21 and the previous year, but faster than some recent years.

As reported in previous Bulletins the slower average local and householder times is due to the impact of high case volumes and Covid-related impacts on staff in the latter part of the year.

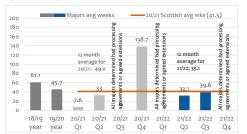
Planning Time Performance Quarterly Bulletin

#### Appendix

2021/22 Quarter 4

#### **Major Developments**

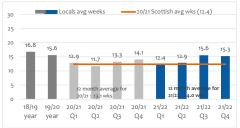
Average Decision Times (weeks) for applications without processing agreements or agreed extensions



Sub	ub 32 27		3	5	7	8	2	8	5	4
Det	25	30	5	5	6	6	6	7	12	5
	6 mont	h totals:	Sub:8,	Det:10	Sub:15	, Det:12	Sub:10, Det:13 Sub:9, Det:17			
	12 month totals: Sub: 23, Det:22						Sub: 19, Det:30			
agreemei	over 16 wk nts/extens	ions	2	3	0	2	1 3 2 1			
Appeals against non determination			0	0	0	1	0	1	0	1

#### Local (Non-Householder)

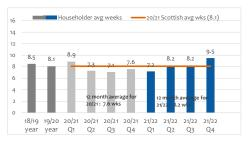
Average Decision Times (weeks) for applications without processing agreements or agreed extensions



Sub * 1061 1082		184	243	285	295	208	183	194	214			
Det*	1082	1000	187	212	244	294	195	161	168	185		
	6 mont	h totals:	Sub:427, De	et:399	Sub: 580, E	et: 538	Sub:391, De	t:356	Sub:408, Det:353			
	12 mont	h totals:		Sub: 100	7, Det: 937			Sub: 799	, Det: 709			
Decided over 8 wks no agreements/extensions 73			71	83	74	90	93	99	12			
Appeals against non determination			1	0	0	0	3	0	0			

#### Householder

Average Decision Times (weeks)



ı	Sub	1464	1611	344	384	509	526	579	480	462	430	
[	Det	1481	1543	362	317	472	499	548	486	444	373	
[		6 mont	h totals:	Sub:728,	Det:679	Sub: 1039	, Det: 971	Sub:1059, Det:1034 Sub:892, Det:8				
Ι			h totals:		Sub: 1763	Det: 1650		Sub: 1951, Det: 1851				
ı	agreemer	over 8 wks nts/extensi	ions	181	93	132	172	172 210 167 2			200	
	Appeals against non determination			0	0	0	0	0	1	2	0	

#### Comments:

All Major applications determined had processing/extension agreements:

- · Edinburgh Park mixed development
- · Redevelop and change use at Princes St
- · Student accommodation at Haymarket Yards
- · Waterfront avenue residential and commercial development
- · New Currie High School

#### Notes:

- · Decision times are from validation to issuing of permission, which includes time for legal agreements to be concluded.
- Scottish Government headline indicators monitor average decision times for major, local and householder applications without processing
  agreements or agreed time extensions. The charts show these times for relevant applications
- Quarterly figures for 20/21 and 21/22 Q1-2 are from Scottish Government's checked statistics, and factor in stop-the-clock periods.
- . Figures for Q3 & Q4 may not include all stop-the-clock periods.

Scottish Government statistical method.

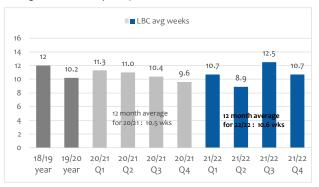
- Submitted & determined figures show all applications (i.e. with and without processing agreements / agreed extensions)
- \* Pre-21/22 numbers for Local (Non-householder) cases also include some non-planning application cases. 21/22 figures exclude these to better reflect

Planning Time Performance Quarterly Bulletin

#### Appendix 2021/22 Quarter 4

### **Listed Building Consents**

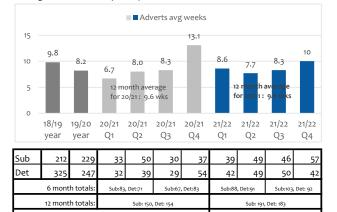
Average Decision Times (weeks)



Sub	Sub 1062 1073		169	184	260	295	301	230	243	308
Det	1082	846	198	121	183	194	285	272	196	202
	6 mont	h totals:	Sub:353	, Det:319	Sub:555	Det:377	Sub:531,	Det:557	Sub:551, Det:398	
	12 mont	h totals:		Sub: 908,	Det: 696			Sub: 1082	, Det: 955	
	Decided over 8 wks no agreements/extensions 115 50 98					67	100	122	97	100
Appeals against non determination										

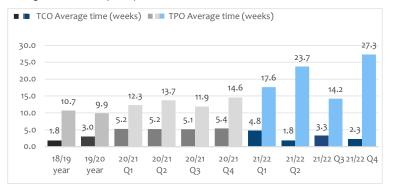
#### Advert consents

Average Decision Times (weeks)



### Treework (TCO - Treework in Conservation Area / TPO - Tree Preservation Order)

Average Decision Times (weeks)



	12 mo	nth totals:		Sub: 902	, Det:743			Sub: 826	, Det:872	
6 month totals:			Sub:448	, Det:362	Sub:454	, Det:381	Sub:427			
Det	675	559	115	247	220	161	236	179	284	173
Sub	698	638	200	248	233	221	193	234	219	180

Sub	78	125	23	34	31	32	37	27	28	36
Det	82	95	19	24	19	24	24	34	26	51
6 month totals:				, Det:43	Sub:63	, Det:43	Sub:64	Det:58 Sub:64, Det:77		
12 month totals: Sub: 120,					, Det:86			Sub: 128	i, Det:135	
TPO - ani	nlications	for work	to trees w	hich are s	ubject to	a Tree Pre	servation	Orders.		

### Legal agreements and Appeals

	At end Q1	At end Q2	At end Q3	At end Q4
Number of applications at legal agreement stage	36	27	22	23
Number of applications where more than 6 months since Minded to Grant decision	8	3	5	3
Comments: Actions to reduce time taken for legal agreements are having an	effect.			

## Enforcement - short term let cases

Ellior Cellient - Short tern	i iet case	,		
	21/22 Q1	21/22 Q2	21/22 Q3	21/22 Q4
Number submitted	23	52	19	13
Number closed	10	20	26	39
Number (and %) closed within 6	5 (50%)	20 (100%)	21(81%)	23(59%)
months	6 month %: 83.3% 6 month %: 68%			h %: 68%
(target 80%)	12 mo	nth %: 21/22: 7	2.6% (20/21:	61.5%)
Number of notices served	9	9	4	18
Number (and %) served within 6	8 (89.9%)	7 (77.7%)	4(100%)	10(56%)
months	6 mont	h: 83.3%	6 mont	h: 63.6%
(target 80%)	12 m	onth:- 21/22 : ;	73% (20/21:10	00%)

#### Enforcement - all other cases

	Linoi Centent - an other cases											
			21/22 Q1	21/22 Q2	21/22 Q3	21/22 Q4						
Number su	bmitted		225	174	147 133							
Number clo	osed		227	190	198	133						
Number (a	nd %) closed	l within 3	174 (76.6%)	154 (81%)	155(78%) 104(78%)							
Number (and %) closed within 3 months			6 month:	328 (78.7%)	6 month: 259(78.2%)							
(target 80%	6)		12 month: 21/22: 78.5% (20/21: 61.5%)									
Number of	notices ser	ved	3	0	12	9						
Number (a	nd %) serve	d within 3	1 (33.3%)	n/a	2(17%)	1(11%)						
months			6 mon	th: 33%	6 month: 14%							
(target 80%	<b>%)</b>		12 moi	nth %:- 21/22 :	16.7% (20/21:n/a%)							

There has been a continued increase in the number of short term let enforcement cases closed in the last quarter as older cases are resolved. Decision times for all enforcement cases have remained around target levels, with the exception of timing of non-short term let notices. This is due to the time taken to resolve older cases, particularly as the Scottish Government continues to advocate a relaxed approach to enforcement to support economic growth as we emerge from the pandemic.